

# Orange County Transportation Authority

#### **Measure M2 and TDA Forecast Review**

Tom Adams

**Client Success Manager** 

Thomas.Adams@AvenuInsights.com

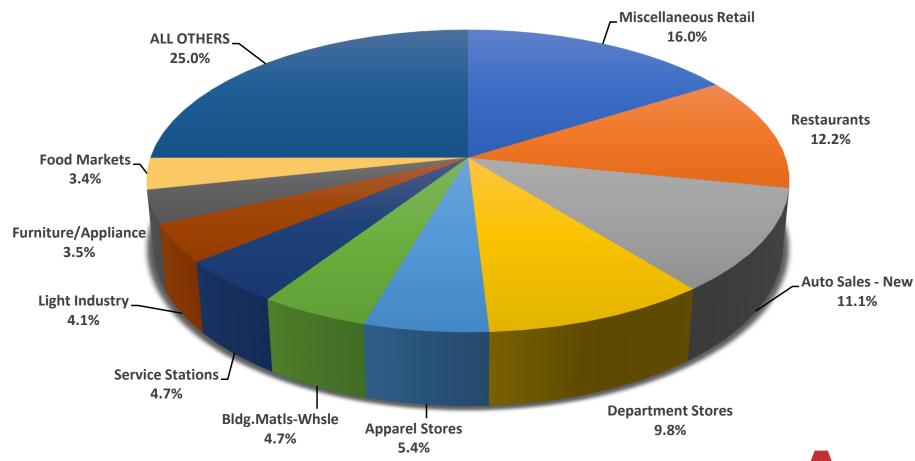
May 2023 Update

## Agenda

- Top Segments, Quarterly Performance, & Top 25 Businesses
- Sales Tax Revenues Compared to Income
- Employment Compared to Sales Tax per Capita
- Coronavirus Impacts
- Forecast Assumptions and Recovery Projections

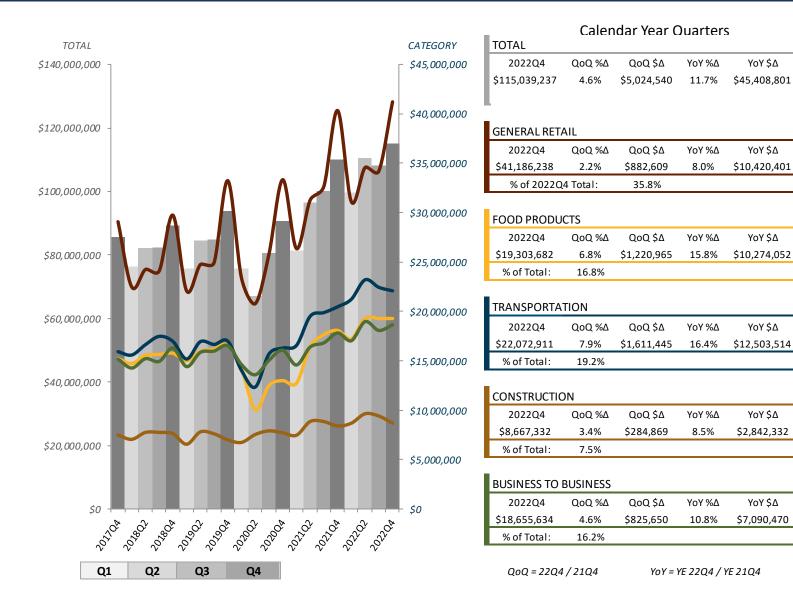


# **Top 10 Segments**





## **Quarterly Performance**





## **Top 25 Sales Tax Generators (Alpha Order)**

7-Eleven Food Stores Ganahl Lumber Company

Amazon.com Home Depot

Amazon.com (Third Party Sellers/Wayfair) Lowe's Home Centers

Apple Stores McDonald's Restaurants

Arco AM/PM Mini Marts Nordstrom Department Store

Best Buys Stores Ralph's Grocery Company

**Chevron Service Stations**Ross Stores

Costco Wholesale Shell Service Stations

CVS/Pharmacy Target Stores

Dept. of Motors Vehicles (3<sup>rd</sup> party sales) Tesla

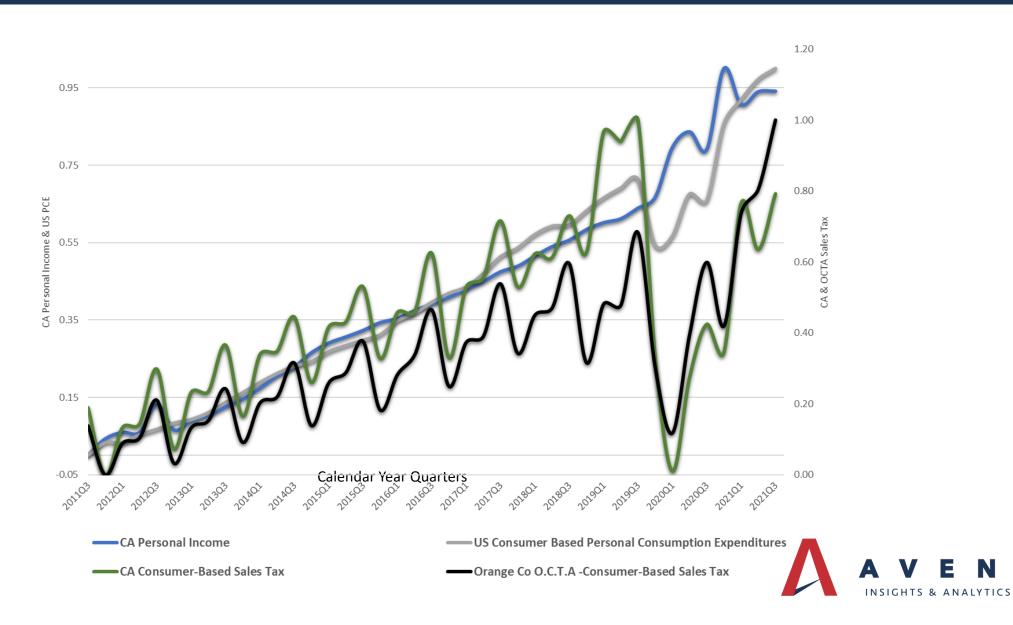
Disneyland Union 76 Service Stations

EBay Walmart Stores

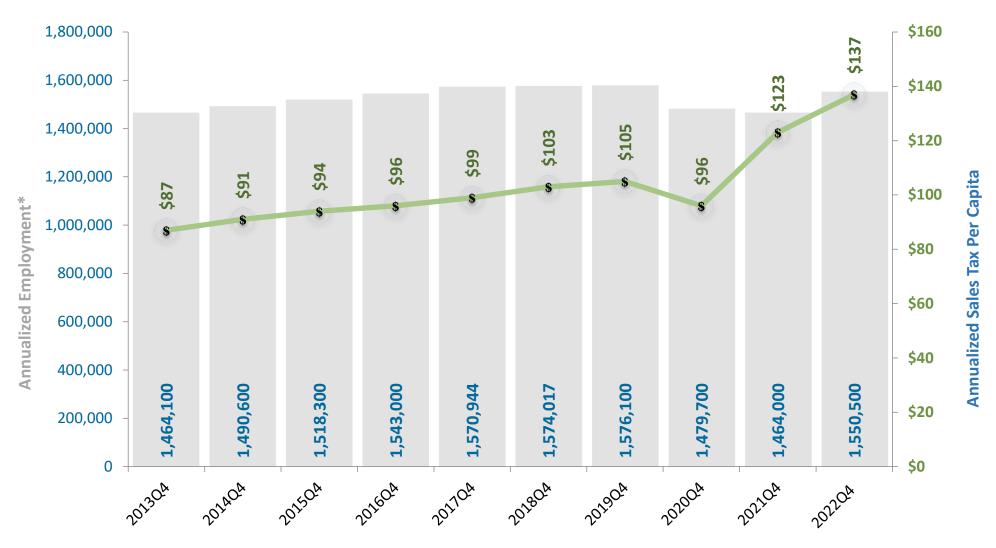
**Fletcher Jones Motorcars** 



## Sales Tax Revenues Compared to Income



### **Employment Compared to Sales Tax Per Capita**

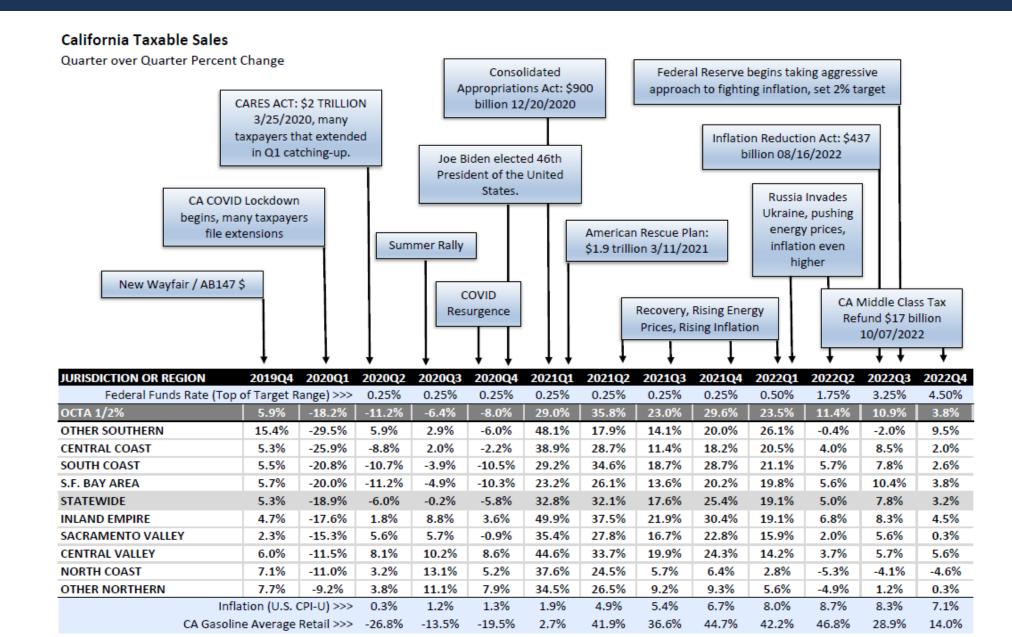


Calendar Year Quarters

Measure M2 ½% Sales and Use Tax



#### Coronavirus: COVID-19 Impacts



#### **Forecast Assumptions**

- Increased likelihood for recession in 2023 or 2024, but tight market makes severe downturn unlikely
- Avenu forecast assumes a 'mild' recession to start in mid-2023 and last for 3 quarters
- Federal Reserve interest rate increases along with tightened lending will help 'cool down' the economy and lower inflation.
- Inflation will moderate to ~ 3% levels by the end of 2023.
- Most supply chain issues will be resolved by the end 2023.



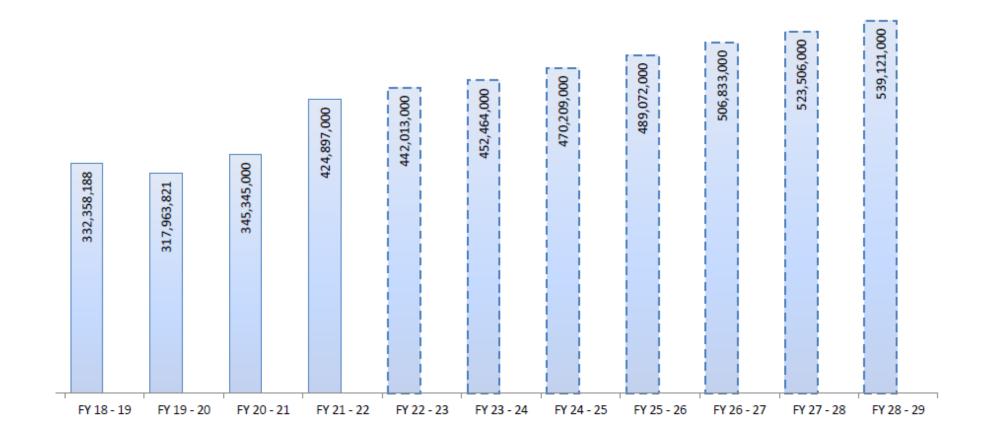
#### **Forecast Caveats**

- Economic conditions have greater than usual levels of uncertainty. Recent banking sector volatility has added to the uncertainty.
- Greater uncertainty translates to greater potential variance for the forecast in upcoming years.
- Some of the areas of uncertainty include:
  - Does a recession loom on the horizon? How big? How long?
  - How will gas prices adjust over the next several years?
  - How long/how much will inflation impact the economy?
  - How will Fed interest rate adjustments affect economy?
  - ➤ When will we achieve 'new normal' & what will it look like?

## Measure M2 (1/2%) Forecast Projections

**Gross Cash Projection** 

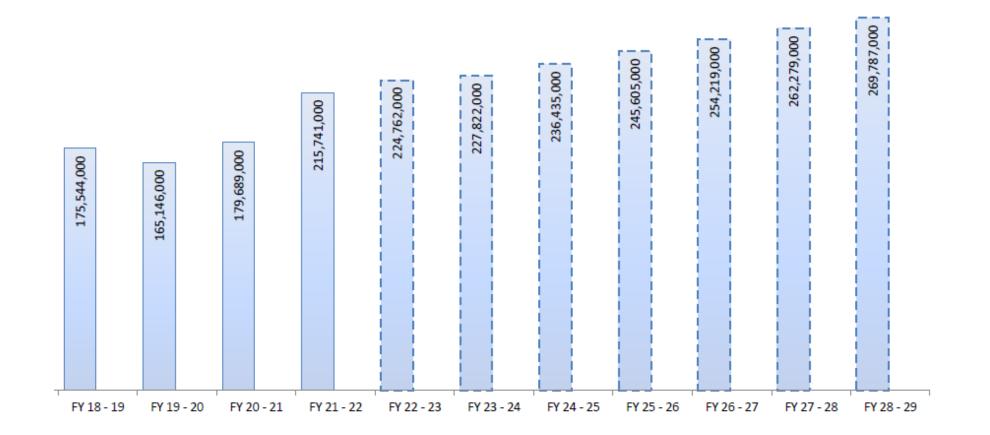
Voter Approved	FY 21 - 22	FY 22 - 23	FY 23 - 24	FY 24 - 25	FY 25 - 26	FY 26 - 27	FY 27 - 28	FY 28 - 29	
Cash Projection	424,897,000	442,013,000	452,464,000	470,209,000	489,072,000	506,833,000	523,506,000	539,121,000	
Percent Change	23.0%	4.0%	2.4%	3.9%	4.0%	3.6%	3.3%	3.0%	



# TDA (LTF) 1/4% Forecast Projection

**Gross Cash Projection** 

County Transportation	FY 21 - 22	FY 22 - 23	FY 23 - 24	FY 24 - 25	FY 25 - 26	FY 26 - 27	FY 27 - 28	FY 28 - 29	
Cash Projection	215,741,000	224,762,000	227,822,000	236,435,000	245,605,000	254,219,000	262,279,000	269,787,000	
Percent Change	20.1%	4.2%	1.4%	3.8%	3.9%	3.5%	3.2%	2.9%	



# **QUESTIONS?**

