Orange County Transportation Authority Fiscal Year 2023-24 Budget Workshop Preview





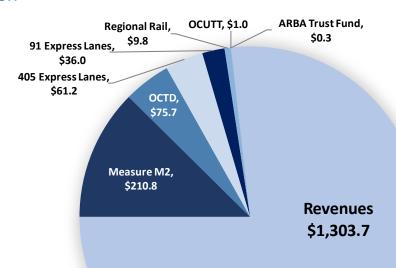
Budget Themes

- Anticipate moderate increase in sales tax receipts
- Sustaining bus operations despite exhausting federal relief funds
- Ongoing investment in zero-emission buses and infrastructure
- 91 Express Lanes continues to meet commitments
- Opening of 405 Express Lanes in late 2023 with I-405 Improvement Project completion

- Delivering Measure M2 Next 10
 Plan as promised
- Metrolink service at 90% of pre-pandemic service levels
- Advancing coastal rail resiliency planning
- OC Streetcar project construction continues

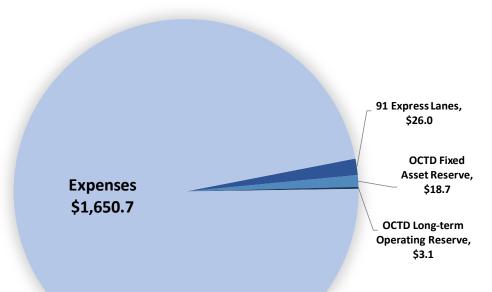
Budget Overview

Use of Prior Year Designations \$394.8 million Source of Funds \$1,698.5 million



Use of Funds \$1,698.5 million

Designations \$47.8 million



ARBA - Additional Retiree Benefit Account

OCUTT - Orange County Unified Transportation Trust

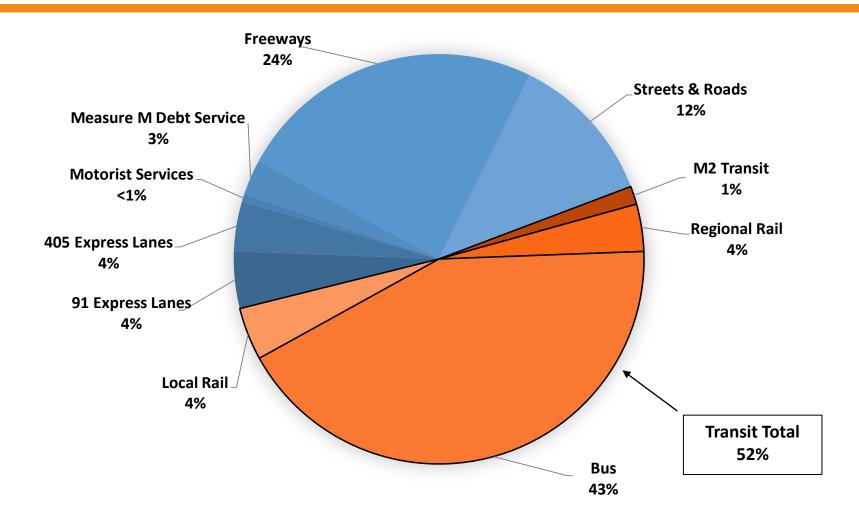
OCTD - Orange County Transit District

Budget Sources and Uses

	FY 2022-23	FY 2023-24	
In Millions	Approved	Proposed	Change
Sources	Budget	Budget	\$
Revenues	\$ 1,234.7	\$ 1,303.7	\$ 69.0
Use of Prior Year Designations	415.5	394.8	(20.7)
Total Revenue / Use of Designations	\$ 1,650.2	\$ 1,698.5	\$ 48.3
Uses			
Salaries and Benefits	\$ 187.3	\$ 200.5	\$ 13.2
Deferred Compensation Payment	-	8.0	8.0
LOSSAN Funded Salaries and Benefits	3.9	4.1	0.2
Services and Supplies	339.6	475.6	136.0
Contributions to Other Agencies	181.3	211.7	30.4
Interest/Debt Service	97.8	77.8	(20.0)
Capital	635.2	673.0	37.8
Designations	205.1	47.8	(157.3)
Total Expenditures / Designations	\$ 1,650.2	\$ 1,698.5	\$ 48.3

FY – Fiscal Year LOSSAN - Los Angeles – San Diego – San Luis Obispo Rail Corridor Agency

Total Budget by Program



Staffing Levels

OCTA Staffing	FY 2022-23 Full-time Equivalent	FY 2023-24 Full-time Equivalent	FY 2023-24 New Hires	FY 2023-24 Reductions	Difference
Administrative	520.5	532.5	13.0	(1.0)	12.0
Union	823.0	819.0	4.0	(8.0)	(4.0)
Coach Operators	631.0	623.0	-	(8.0)	(8.0)
Maintenance	153.0	155.0	2.0	-	2.0
Facility Technicians and Parts Clerks	39.0	41.0	2.0	-	2.0
OCTA Positions	1,343.5	1,351.5	17.0	(9.0)	8.0
LOSSAN Funded OCTA Positions	18.0	18.0	-	-	-
Total Authority Positions	1,361.5	1,369.5	17.0	(9.0)	8.0

Next Steps

- Budget Workshop
- Committee meetings and one-on-one meetings with Board Members
- Public Hearing Preview Finance and Administration Committee
- Public Hearing Board (public hearing and approval)
- Back-up Public Hearing Board (public hearing and approval)

May 8

May 9-June 9

May 24

June 26

June 12

7